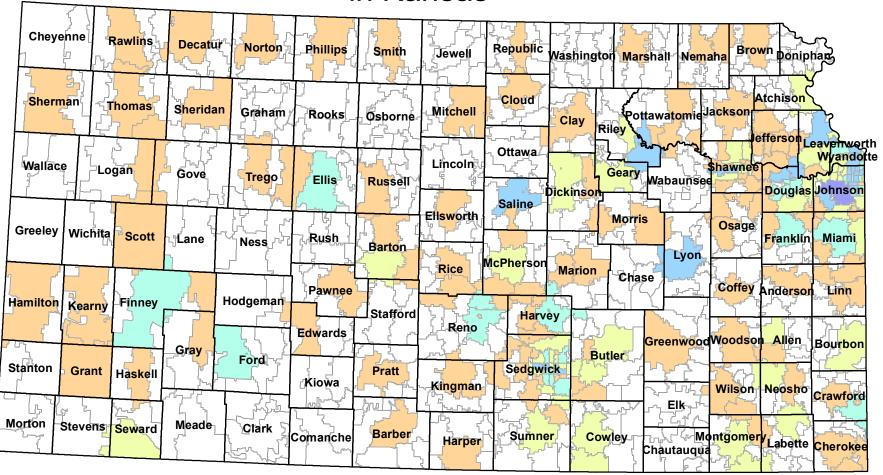


## Early 2015 Marketplace Enrollment in Kansas



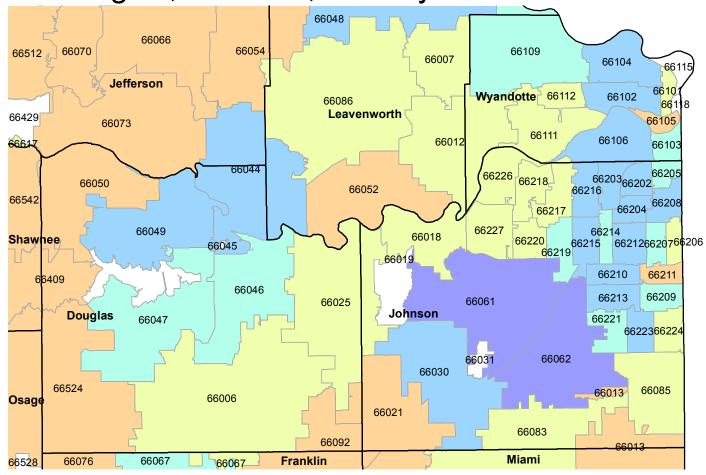
Source: U.S. Department of Health and Human Services, 2015 Plan Selections by Zip Code in the Health Insurance Marketplace, January 21, 2015

Number Enrolled by Zip Code

0-50
51-250
251-500
501-1000
1001-1500
1501-3000



Early 2015 Marketplace Enrollment in Douglas, Johnson, and Wyandotte Counties



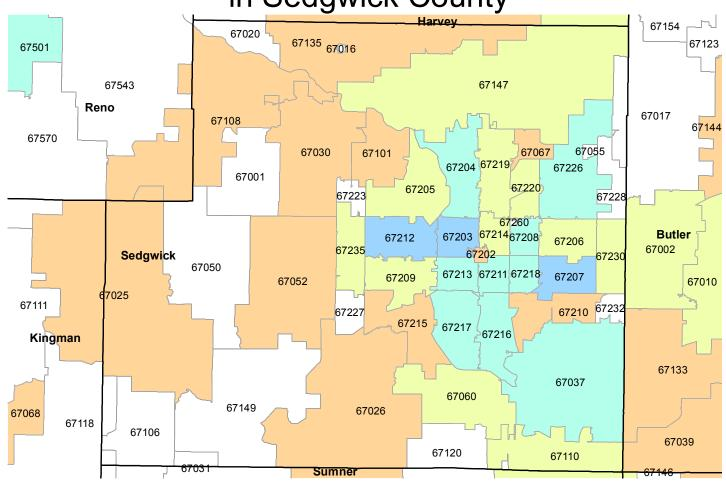
Source: U.S. Department of Health and Human Services, 2015 Plan Selections by Zip Code in the Health Insurance Marketplace, January 21, 2015

Number Enrolled by Zip Code

0-50
51-250
251-500
501-1000
1001-1500
1501-3000



Early 2015 Marketplace Enrollment in Sedgwick County



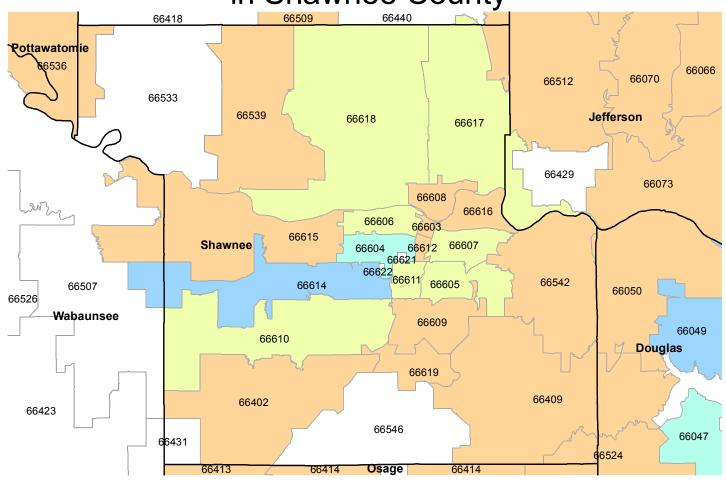
Source: U.S. Department of Health and Human Services, 2015 Plan Selections by Zip Code in the Health Insurance Marketplace, January 21, 2015

Number Enrolled by Zip Code

0-50
51-250
251-500
501-1000
1001-1500
1501-3000



Early 2015 Marketplace Enrollment in Shawnee County



Source: U.S. Department of Health and Human Services, 2015 Plan Selections by Zip Code in the Health Insurance Marketplace, January 21, 2015

Number Enrolled by Zip Code

0-50
51-250
251-500
501-1000
1001-1500
1501-3000